LIGHTING & BEYOND

ELECTRO The Future of Lighting

LED Wall Pack - Security Series





Description

Dusk to Dawn Photocell comes standard

Altech's Security Series Wall Pack LED fixture is perfect for building perimeters and alleys for added security overnight. Simple and provides much-needed light in darkness.



Not all product variations listed on this page are DLC qualified. To ensure that a specific model is qualified, visit www.designlights.org/search

Applications

Wet Environments Security Lighting

Tunnel Roads Alleyways

Wall-side Pathways **Underground Parking**

Specs

Efficacy Input Voltage Finish

130 lm/W Black

100-277V

Details

IP Rating Materials Lens L70 Life Warranty CRI Oualification Chip Man. Whip Length(ft)

IP65 Aluminum Anti-UV Polycarbonate Lens 150,000 Hours 10 Years 80+ UL, DLC 5.0, FCC, CE, RoHS Philips 2′

Electrical Power Fa

| Power Factor | 0.99 | | |
|-----------------|------------------|--|--|
| Frequency | 50/60 Hz | | |
| Max THD | 15% | | |
| Operating Temp. | -40° F to 130° F | | |
| | -40° C to 54° C | | |
| Dimming | 0-10V | | |


LIGHTING & BEYOND

Ordering Information

| ORDERING/DLC #: | Wattage | ССТ | Lumens | Equivalent |
|------------------------|---------|-------|----------|------------|
| U-IWP-15-30 | 15W | 3000K | 1,807 lm | 70-100W MH |
| U-IWP-15-40 | 15W | 4000K | 1,875 lm | 70-100W MH |
| U-IWP-15-50 | 15W | 5000K | 1,935 lm | 70-100W MH |

Additional Notes

- 4000K and 5000K, 100-277V are stocked locally, check for ETA's •
- Altech Electronics reserves the right to make periodic improvements to our product specs ٠

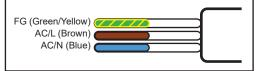




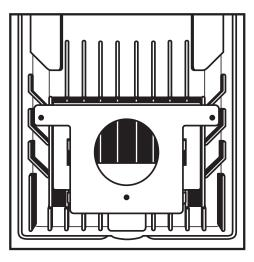
ULTRON™ LIGHTING & BEYOND

Installation

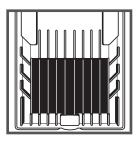
- 1. Disconnect all power sources (VERY IMPORTANT).
- 2. Mount the back plate on the wall with the expansion screws.



- Wire the fixture appropriately.
 Brown is live. Blue is neutral.
 Green/Yellow is ground.
- 4. Mount the fixture on the back plate.

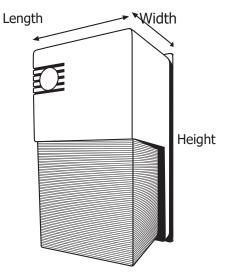


5. Installation Complete.



External heat sink designed especially for this wall pack. Not only does it extend the life span, but also makes it suitable for warmer locations.

Fixture Dimensions and Weight



| Length | Width | Height | Weight |
|---------|----------|---------|---------|
| 5.5 in. | 7.75 in. | 13 in. | 2.6 lb. |
| 140 mm. | 197 mm. | 330 mm. | 1.2 kg. |

Accessories and Options



Compatible with controls and integrations



Phenix Internal Emergency Inverter (18470X-2) (optional)





7057 Marcelle St. Paramount CA, 90723 800-640-0386 www.altechelectronics.com